

PRODUCT DATASHEET

A2000

INTELLIGENT MULTI-CRITERIA DETECTOR

The A2000 Intelligent Multi-Criteria Detector is a point detection device that continuously samples both the air and the temperature variation in the protected area to provide the earliest warning of a fire condition. Special algorithms utilise information from both the smoke and heat sensing elements to ensure high level of false alarm rejection without compromising genuine alarm sensing performance. This detector forms part of the Altair range of aesthetically pleasing low profile detection and alarm products and is fully compatible* with all fire control equipment utilising the Argus fully digital communication protocol.

*For BASE COMPATIBILITY see page 2

KEY FEATURES

- Nine modes of operation
- Utilises fully digital Argus protocol with high noise rejection
- Dual bi-colour LEDs providing 360deg cone of visibility
- Dust Restrict Chamber (DRC) technology offering good immunity to airborne contaminants
- Open style mounting base offers easy wiring and low pressure locking
- Programmable using the Device Programming Tool
- Magnet test capability
- 5 year product warranty

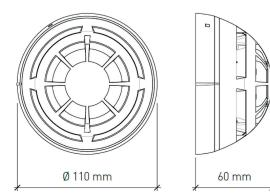
TECHNICAL SPECIFICATION

- Loop voltage
- Average standby current
- Remote Output Max Current
- Dimensions (inc. base)
- Temperature Range (no icing)
- Max tolerated humidity (non condensing) 95% RH
- Max number of loop addresses
- Weight (standard base included)
- 15Vdc 40Vdc * 85µA @ 24Vdc 20mA
- 2011A
- 110mm x 60mm -10°C to +55°C **
- 240
- 130 g





TECHNICAL INFORMATION



STANDARDS & APPROVALS

- BS EN 54-5: + A2: Heat Detectors -Point Detectors A1R
- BS EN 54-7 Smoke Detectors Point Detectors using scattered light, transmitted light or ionisation
- BS EN54-17: Short Circuit Isolator
- CEA 4021: Multisensor Detectors



*Minimum 18V with LED operation **Performance may vary at extremes of range

(2000_AS_DSH

www.argussecurity.it



LED INDICATORS

The detector is equipped with two tri-colour LEDs mounted to give 360 degree visibility. These indicators display device status and condition*:

NOTE: The LED indicators are managed directly by the fire control panel and the Green (blinking) can be disabled by the installer at the fire control panel or via the hand-held programming unit.

* All functionality may not be available on all control equipment

REMOTE OUTPUT CAPABILITY

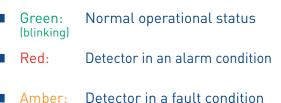
A remote output capability is available as a standard feature on this device. This allows the connection of a Remote Indicator Module or a compatible Platform Sounder (check power requirements) to be connected to the detector base terminals and controlled from the fire alarm control panel.

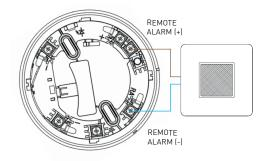
NOTE: If other equipment is connected to the remote output, its supply current must be limited by using an adequate resistor. Consult the TECHNICAL SPECIFICATIONS on page 1 and assess the external device current absorption value. Ensure correct cable polarity.

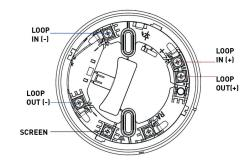
INSTALLATION - WIRING

The detector must be mounted on a compatible detector base and all analogue loop wiring must be correctly terminated as shown:

- Connections to the detector base terminals are polarity sensitive.
- Care should be taken to ensure correct cable polarity.







BASE COMPATIBILITY

This device is compatible with the following Argus bases and base sounders:

- LAB 1000 Intelligent Base
- ALBLS100-32

Intelligent Addressable Base Sounder

- ALBLS100-32/AV Intelligent Addressable Base Sounder VAD
- ALBS100-32 Platform Base Sounder
- ALBS100-32/AV Platform Base Sounder VAD



Argus Security S.r.l.

Via del Canneto, 14 - 34015 Muggia, TS, Italy T: +39-040.23.96.411 E: info@argussecurity.it